

HSD370 –SATA III 6Gb/s Half-Slim SSD

Transcend's HSD370 series are Half-Slim Solid State Drives (SSDs) with high performance and quality flash memory assembled on a printed circuit board. These SSDs feature cutting-edge technology to enhance product life and data retention. The HSD370 is designed specifically for various applications, such as ultrabooks, industrial PCs, vehicle PCs and road surveillance recording.

- Power Supply: 5V±5%
- Fully compatible with devices and an OS which support the SATA III 6.0Gb/s standard
- Non-volatile Flash Memory for outstanding data retention
- Supports Trim and NCQ command
- Compliant with JEDEC MO-297



Features

- RoHS compliant
- Supports Advanced Global Wear-Leveling and Block management for reliability
- Built-in ECC (Error Correction Code) functionality
- Features a DDR3 DRAM Cache
- Supports Advanced Garbage Collection
- Supports Enhanced S.M.A.R.T. function
- Advanced power shield to prevent data loss in the event of a sudden power outage
- Supports DevSleep mode
- Supports Security Command
- Supports Hardware Purge and Hardware Write Protect (Optional)
- Supports Transcend SSD Scope Pro (Optional)



Specifications

Physical Specification				
Form Factor		Half-Slim Solid State Drive compatible with MO-297		
Storage Capacities		16~128GB		
Length		54.00 ± 0.15	2.130 ± 0.006 inch	
Dimensions	Width	39.80 ± 0.30	1.570 ± 0.012 inch	
	Height	4.00 ± 0.15	0.157 ± 0.006 inch	
Input Voltage		5V ± 5%		
Weight		8 g ± 1g		
Connector		SATA 22 pins connector		

Environmental Specifications			
Operating Temperature 0 °C to 70 °C		0 °C to 70 °C	
Storage Temperature		-40 °C to 85 °C	
I I	Operating	0% to 95% (Non-condensing)	
Humidity Non-Operating		0% to 95% (Non-condensing)	

Performance								
	Α.	тто	CrystalDiskMark				IOmeter	
Model P/N	Max. Read *	Max. Write	Sequential Read **	Read Write (4KB QD32) Random Write		IOPS Random Read (4KB QD32) ***	IOPS Random Write (4KB QD32) ***	
TS16GHSD370	180	20	180	20	50	20	10K	5K
TS32GHSD370	360	40	360	40	100	40	25K	10K
TS64GHSD370	560	80	520	80	180	80	45K	20K
TS128GHSD370	560	160	520	160	300	170	75K	40K

Note: Maximum transfer speed recorded

^{*25 °}C , test on ASUS P8Z68-M PRO, 4GB, Windows 7 Professional with AHCI mode, benchmark utility ATTO (version 2.41), unit MB/s

^{**25 °}C , test on ASUS P8Z68-M PRO, 4GB, Windows 7 Professional with AHCI mode, benchmark utility CrystalDiskMark (version 3.0.1),copied file 1000MB, unit MB/s

^{***25 °}C , test on ASUS P8Z68-M PRO, 4GB, Windows 7 Professional with AHCI mode, benchmark utility IOmeter2006 with 4K file size and queue depth of 32, unit IOPs

^{****}The recorded performance is obtained while the SSD is not operating as an OS disk



Actual Capacity				
Model P/N	User Max. LBA	Cylinder	Head	Sector
TS16GHSD370	31,277,232	16,383	16	63
TS32GHSD370	62,533,296	16,383	16	63
TS64GHSD370	125,045,424	16,383	16	63
TS128GHSD370	250,069,680	16,383	16	63

Power Consumption		
Input Voltage		5V ± 5%
Model P/N / Power Consumption		Typical (mA)
	Read	200
TS16GHSD370	Write	200
	Idle	100
	Read	250
TS32GHSD370	Write	250
	Idle	100
	Read	300
TS64GHSD370	Write	340
	Idle	100
	Read	300
TS128GHSD370	Write	500
	Idle	100

^{*}Tested with IOmeter running sequential reads/writes and idle mode

Reliability				
Data Reliability	Supports BCH ECC 40 bit per 1024 byte			
MTBF	1,500,000 hours			
Endurance (<u>T</u> era <u>B</u> ytes <u>W</u> ritten)	16G	25 (TB)		
	32G	45 (TB)		
	64G	80 (TB)		
	128G	150 (TB)		

^{*}Note: Based on JEDEC JESD218A & 219A standard, Client Application Class with the following scenario:



Active use: 40°C, 8hrs/day; Retention use: 30°C

Vibration	
Operating	3.0G, 5 - 800Hz
Non-Operating	5.0G, 5 - 800Hz

Reference to IEC 60068-2-6 Testing procedures; Operating-Sine wave, 5-800Hz/1 oct., 1.5mm, 3g, 0.5 hr./axis, total 1.5 hrs.

Shock	
Operating	1500G, 0.5ms
Non-Operating	1500G, 0.5ms

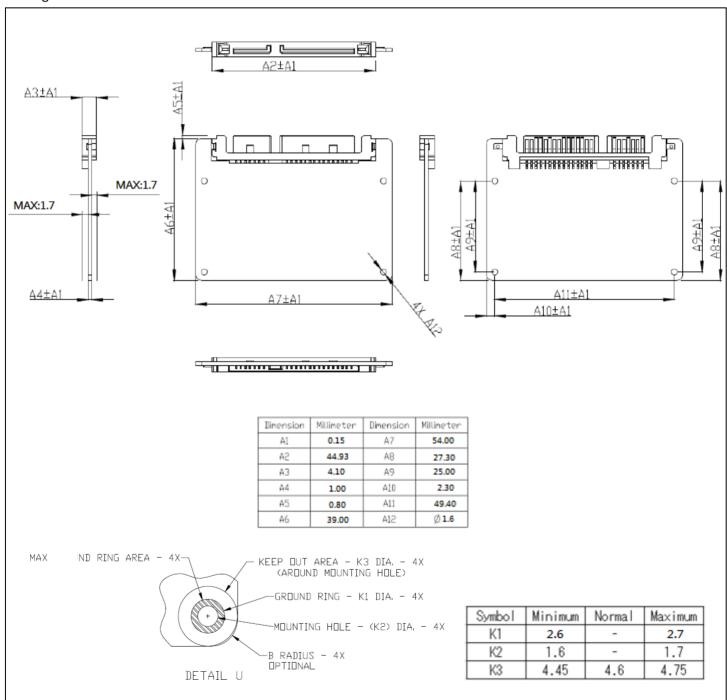
Reference to IEC 60068-2-27 Testing procedures; Operating-Half-sine wave, 1500G, 0.5ms, 3 times/dir., total 18 times.

Regulations	
Compliance	CE, FCC and BSMI



Package Dimensions

The figure below illustrates the Transcend Half-Slim Solid State Drive. All dimensions are in mm.



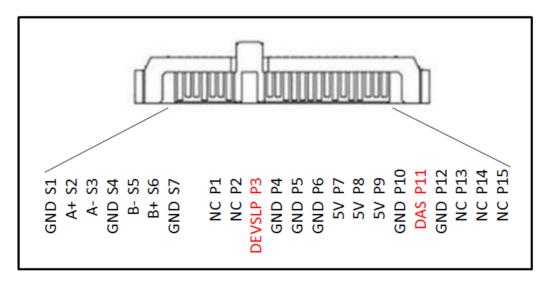


Pin Assignments

Pin No.	Pin Name	Pin No.	Pin Name
S1	GND	S2	A+
\$3	A-	S4	GND
S 5	B-	S6	B+
S7	GND	P1	NC
P2	NC	Р3	DEVSLP
P4	GND	P5	GND
P6	GND	P7	5V
P8	5V	P9	5V
P10	GND	P11	DAS
P12	GND	P13	NC
P14	NC	P15	NC

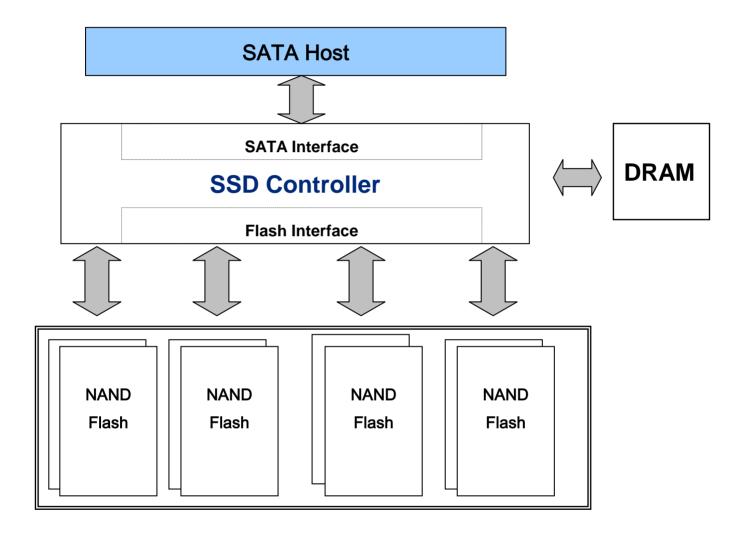
^{*} Device Activity Signal

Pin Layout





Block Diagram





Features

Global Wear Leveling – Advanced algorithms to enhance wear-leveling efficiency.

Global wear leveling ensures every block has an even erase count. By ensuring all spare blocks in the SSD's flash chips are managed in a single pool, each block can then have an even erase count. This helps to extend the lifespan of a SSD and to provide the best possible endurance.

There are three main processes in global wear -leveling:

- (1) Record the block erase count and save this in the wear-leveling table.
- (2) Finds the static-block and saves this in the wear-leveling pointer.
- (3) Checks the erase count when a block is pulled from the pool of spare blocks. If the erased block count is larger than the Wear Count (WEARCNT), then the static blocks are leveraged against the over-count blocks.

ECC Algorithm

The controller uses a BCH 40 Bit ECC algorithm per 1024 bytes depending on the structure of the flash. BCH40 may correct up to 40 random bit errors within 1024 data bytes. With the help of BCH40 ECC, the endurance of the Transcend SSD is greatly improved.

Bad Block Management

When the flash encounters an ECC, program or erase failure, the controller will mark the block as a bad block to prevent use of this block and cause data loss in the future.

• Advanced Garbage Collection

Transcend's Garbage Collection mechanism improves SSD performance. Advanced Garbage Collection can efficiently improve memory management to ensure stable SSD performance. Transcend's advanced flash management can maintain the drive's high performance even after an extended operating time.

Enhanced S.M.A.R.T. function

Transcend's SSDs support the innovative S.M.A.R.T. command (<u>Self-Monitoring</u>, <u>Analysis</u>, and <u>Reporting Technology</u>) which allows users to evaluate the health status of their SSD efficiently.

• Advanced Power Shield

The controller uses an internal intelligent power shield circuit to prevent SSD from damage in the event of a sudden power outage. The SSD's internal power detection mechanism can monitor power provided by host. Should a sudden power outage occur, the SSD can execute the advanced power shield mechanism to protect data in the SSD.

Hardware Purge and Hardware Write Protect

The SSDs have optional features such as hardware trigger for quick data erase and write protection. These features



may be enabled by simply connecting a switch to the designated pins.

StaticDataRefresh Technology

Normally, the ECC engine corrections take place without affecting normal host operations. Over time, the number of bit errors accumulated in the read transaction exceeds the correcting capacity of the ECC engine, which results in corrupted data being sent to the host. To prevent this, the controller monitors the bit error levels during each read operation; when the number of bit errors reaches the preset threshold value, the controller automatically performs a data refresh to "restore" the correct charge levels in the cell. Implementation of StaticDataRefresh Technology reinstates the data to its original, error-free state, and hence, lengths the data's lifespan.



ATA Command Register

This table and the following paragraphs summarize the ATA command set.

Command Table

Support A IA/A IAPI Lommand General Feature Set EXECUTE DIAGNOSTICS 90h Device diagnostic FLUSH CACHE E7h Non-data IDENTIFY DEVICE IDENTIFY DEVICE IDENTIFY DEVICE ECh PIO data-In Non-data READ DMA READ DMA READ LOG Ext READ DMA READ LOG Ext READ WERLEY SECTOR(S) 20h PIO data-In READ SECTOR(S) 20h PIO data-In READ SECTOR(S) 82h Non-data SET FEATURES SET FEATURES SET FEATURES SET MULTIPLE MODE C6h Non-data WRITE DMA Cah DMA WRITE BMA Cah DMA WRITE BUTTIPLE C5h PIO data-out WRITE SECTOR(S) 30h PIO data-out NOP 00h Non-data READ BUFFER E8h PIO data-out POWER Management Feature Set CHECK POWER MODE E3h or 97h Non-data IDLE IMMEDIATE SET MON-data STANDBY STANDBY E2h or 96h Non-data STANDBY E2h or 96h Non-data SECURITY SET PASSWORD F1h PIO data-out SECURITY SET SECOR(S) F1h PIO data-out SECURITY SET PASSWORD F1h PIO data-out SECURITY SET PASSWORD F5h PIO data-out SECURITY SET PASSWORD F6h PIO data-out SECURITY FREEZE LOCK F5h Non-data SECURITY FREEZE LOCK F5h Non-data SECURITY FREEZE LOCK F5h Non-data SMART Enable/Disable Autosave B0h Non-data SMART Enable/Disable Autosave B0h Non-data SMART Read Data SMART READ B0h Non-data	C + 474/474DLC - 1		
EXECUTE DIAGNOSTICS 90h Device diagnostic FLUSH CACHE E7h Non-data IDENTIFY DEVICE Initialize Drive Parameters 91h Non-data READ DMA READ DMA READ DMA READ LOG Ext 2Fh PIO data-In READ MULTIPLE C4h PIO data-In READ MULTIPLE C4h PIO data-In READ SECTOR(S) 20h PIO data-In READ SECTOR(S) 40h or 41h Non-data SET FEATURES EFH Non-data SET FEATURES EFH Non-data SET MULTIPLE C5h PIO data-out WRITE DMA Cah DMA WRITE DMA Cah DMA WRITE BUFFER E4h PIO data-out NOP 00h Non-data READ BUFFER E4h PIO data-out READ SUFFER E5h PIO data-In READ SUFFER E5H PIO data-In READ SUFFER PIO data-In READ SUFFER SUFFER E5H PIO	Support ATA/ATAPI Command	Code	Protocol
FLUSH CACHE IDENTIFY DEVICE ECh PIO data-In Initialize Drive Parameters READ DMA READ LOG Ext READ DMA READ LOG Ext READ MULTIPLE C4h PIO data-In READ SECTOR(S) 20h PIO data-In READ SECTOR(S) READ VERIFY SECTOR(S) 40h or 41h Non-data SET FEATURES EFh Non-data SET MULTIPLE MODE C6h Non-data WRITE DMA WRITE MULTIPLE C5h PIO data-out WRITE SECTOR(S) 30h PIO data-out WRITE SECTOR(S) NOP 00h Non-data READ BUFFER E4h PIO data-out NOP READ BUFFER E5h PIO data-out NOP 10 data-out Power Management Feature Set CHECK POWER MODE E5h or 98h Non-data IDLE E3h or 97h Non-data IDLE E3h or 99h Non-data SLEEP E6h or 99h Non-data SLEEP E6N or 99h Non-data SCHENTY SET PASSWORD F1h PIO data-out SECURITY SET PASSWORD F1h PIO data-out SECURITY SET PASSWORD F5h PIO data-out SECURITY ERASE UNIT F4h PIO data-out SECURITY FRASE UNIT F4h PIO data-out SMART Fead Data SMART Enable Operations B0h Non-data SMART Enable Operations B0h Non-data SMART Enable Operations B0h PIO data-In SMART Read THRESHOLD B0h PIO data-In	General Feature Set		
IDENTIFY DEVICE	EXECUTE DIAGNOSTICS	90h	Device diagnostic
Initialize Drive Parameters 91h Non-data READ DMA C8h DMA READ DMA C8h DMA READ LOG Ext 12Fh PIO data-In READ MULTIPLE C4h PIO data-In READ MULTIPLE C4h PIO data-In READ SECTOR(S) 20h PIO data-In READ DWERIFY SECTOR(S) 40h or 41h Non-data SET FEATURES EFh Non-data SET MULTIPLE MODE C6h Non-data WRITE DMA Cah DMA WRITE DMA Cah DMA WRITE MULTIPLE C5h PIO data-out WRITE SECTOR(S) 30h PIO data-out WRITE SECTOR(S) 30h PIO data-out WRITE SECTOR(S) 80h PIO data-out NOP 80h Non-data READ BUFFER E4h PIO data-In WRITE BUFFER E8h PIO data-Out Power Management Feature Set CHECK POWER MODE E5h or 98h Non-data IDLE E3h or 97h Non-data IDLE IMMEDIATE E1h or 95h Non-data SELEEP E6h or 99h Non-data STANDBY E2h or 96h Non-data STANDBY E2h or 96h Non-data STANDBY E2h or 96h Non-data SECURITY SET PASSWORD F1h PIO data-out SECURITY SET PASSWORD F5h Non-data SECURITY SET PASSWORD F5h Non-data SECURITY SET PASSWORD F6h PIO data-out SECURITY SET PASSWORD F6h PIO data-out SECURITY PEREZE LOCK F5h Non-data SECURITY PEREZE LOCK F5h Non-data SMART Feature Set SMART Read LOG B0h PIO data-In SMART Read THRESHOLD B0h PIO data-In	FLUSH CACHE	E7h	Non-data
READ DMA READ LOG Ext READ MULTIPLE READ MULTIPLE READ SECTOR(S) 20h PIO data-In READ SECTOR(S) 20h PIO data-In READ VERIFY SECTOR(S) 40h or 41h Non-data SET MULTIPLE MODE C6h Non-data SET MULTIPLE MODE C6h Non-data WRITE DMA Cah WRITE DMA WRITE MULTIPLE C5h PIO data-out WRITE SECTOR(S) 30h PIO data-out WRITE SECTOR(S) 30h PIO data-out WRITE SECTOR(S) 30h NOP 00h Non-data READ BUFFER E8h PIO data-out Power Management Feature Set CHECK POWER MODE E5h or 98h Non-data IDLE E1h or 95h Non-data SIEEP E6h or 99h Non-data SIEEP E6h or 99h Non-data STANDBY IMMEDIATE E1h or 95h STANDBY IMMEDIATE E0h or 94h Non-data SECURITY SET PASSWORD F1h PIO data-out SECURITY SET PASSWORD F1h PIO data-out SECURITY ERASE UNIT SECURITY FRASE PREPARE F3h Non-data SECURITY FRASE PREPARE F5h Non-data SECURITY FRASE PREPARE F5h Non-data SECURITY PRASE PREPARE F5h Non-data SECURITY PREZE LOCK F5h Non-data SMART Enable/Disable Autosave B0h Non-data SMART Enable Operations B0h Non-data SMART Enable Operations B0h PIO data-In SMART Read Data SMART Read Data SMART Read THRESHOLD B0h PIO data-In SMART Read THRESHOLD	IDENTIFY DEVICE	ECh	PIO data-In
READ LOG Ext 2Fh PIO data-In READ MULTIPLE C4h PIO data-In READ SECTOR(S) 20h PIO data-In READ SECTOR(S) 40h or 41h Non-data SET FEATURES EFh Non-data SET FEATURES EFh Non-data SET MULTIPLE MODE C6h Non-data WRITE DMA Cah DMA WRITE MULTIPLE C5h PIO data-out WRITE SECTOR(S) 30h PIO data-out NOP 00h Non-data READ BUFFER E4h PIO data-In WRITE BUFFER E8h PIO data-In WRITE BUFFER E5h or 98h Non-data IDLE E3h or 97h Non-data IDLE IMMEDIATE E1h or 95h Non-data SLEEP E6h or 99h Non-data STANDBY E2h or 96h Non-data STANDBY E2h or 96h Non-data STANDBY E5h OR 94h Non-data SCURITY SET PASSWORD F1h PIO data-out SECURITY SET PASSWORD F1h PIO data-out SECURITY FRESE LOCK F5h Non-data SMART Feature Set SMART Read Data B0h PIO data-In SMART Read THRESHOLD B0h PIO data-In	Initialize Drive Parameters	91h	Non-data
READ MULTIPLE READ SECTOR(S) READ SECTOR(S) READ VERIFY SECTOR(S) Adh or 41h RON-data SET FEATURES EFH Non-data SET MULTIPLE MODE C6h Non-data WRITE DMA Cah DMA WRITE MULTIPLE C5h PIO data-out WRITE SECTOR(S) 30h PIO data-out WRITE SECTOR(S) 30h RON-data READ BUFFER E4h PIO data-in WRITE BUFFER E8h PIO data-in WRITE BUFFER E8h PIO data-out Power Management Feature Set CHECK POWER MODE E5h or 98h IDLE E3h or 97h Non-data IDLE IMMEDIATE E1h or 95h Non-data STANDBY STANDBY E2h or 96h Non-data SECURITY SET PASSWORD F1h PIO data-out SECURITY SET PASSWORD F1h PIO data-out SECURITY FRESE LOCK F5h Non-data SMART Feature Set SMART Enable/Disable Autosave B0h Non-data SMART Read LOG SMART Read Data B0h PIO data-in	READ DMA	C8h	DMA
READ SECTOR(S) READ VERIFY SECTOR(S) READ VERIFY SECTOR(S) SET FEATURES EFH Non-data SET MULTIPLE MODE C6h Non-data WRITE DMA Cah DMA WRITE MULTIPLE C5h PIO data-out WRITE SECTOR(S) 30h PIO data-out NOP 00h Non-data READ BUFFER E8h PIO data-lin WRITE BUFFER E8h PIO data-out Power Management Feature Set CHECK POWER MODE E5h or 98h Non-data IDLE E3h or 97h Non-data SLEEP E6h or 99h Non-data STANDBY STANDBY E2h or 96h Non-data SECURITY SET PASSWORD SECURITY UNLOCK F2h PIO data-out SECURITY UNLOCK F2h PIO data-out SECURITY ERASE PREPARE F3h Non-data SECURITY FREEZE LOCK SMART Feature Set SMART Feature Set SMART Enable Operations B0h Non-data SMART Read Data B0h PIO data-in SMART Read THRESHOLD B0h PIO data-in	READ LOG Ext	2Fh	PIO data-In
READ VERIFY SECTOR(S) SET FEATURES SET MULTIPLE MODE C6h Non-data SET MULTIPLE MODE C5h PIO data-out WRITE MULTIPLE C5h PIO data-out WRITE SECTOR(S) 30h PIO data-out NOP 00h Non-data READ BUFFER E4h PIO data-in WRITE BUFFER E8h PIO data-out POWER MODE CHECK POWER MODE E5h or 98h Non-data IDLE E3h or 97h Non-data IDLE IDLE IMMEDIATE SEHO r 99h Non-data STANDBY E2h or 96h Non-data STANDBY E2h or 96h Non-data STANDBY IMMEDIATE SECURITY SET PASSWORD F1h PIO data-out SECURITY SET PASSWORD F2h SECURITY FREEZE LOCK F5h Non-data SECURITY FREEZE LOCK SMART Feature Set SMART Enable/Disable Autosave B0h Non-data SMART Enable Operations SMART Read Data B0h PIO data-in Non-data SMART Read Data B0h PIO data-in Non-data B0h PIO data-in Non-data SMART Read Data B0h PIO data-in Non-data SMART Read Data B0h PIO data-in Non-data	READ MULTIPLE	C4h	PIO data-In
SET FEATURES SET MULTIPLE MODE C6h Non-data SET MULTIPLE MODE C6h Non-data MRITE DMA Cah DMA WRITE MULTIPLE C5h PIO data-out WRITE SECTOR(S) 30h PIO data-out NOP 00h Non-data READ BUFFER E4h PIO data-In WRITE BUFFER E8h PIO data-out Power Management Feature Set CHECK POWER MODE E5h or 98h IDLE IDLE IMMEDIATE E1h or 95h Non-data SILEEP E6h or 99h Non-data STANDBY E2h or 96h Non-data STANDBY IMMEDIATE E0h or 94h Non-data SECURITY SET PASSWORD F1h PIO data-out SECURITY SET PASSWORD F2h PIO data-out SECURITY ERASE PREPARE F3h Non-data SECURITY FREEZE LOCK F5h Non-data SECURITY DISABLE PASSWORD F6h PIO data-out SMART Feature Set SMART Enable/Disable Autosave B0h Non-data SMART Read Data B0h PIO data-In SMART Read Data B0h PIO data-In SMART Read Data B0h PIO data-In SMART Read THRESHOLD	READ SECTOR(S)	20h	PIO data-In
SET MULTIPLE MODE WRITE DMA WRITE MULTIPLE C5h PIO data-out WRITE SECTOR(S) 30h PIO data-out NOP 00h Non-data READ BUFFER E4h PIO data-In WRITE BUFFER E8h PIO data-out Power Management Feature Set CHECK POWER MODE E5h or 98h Non-data IDLE E3h or 97h Non-data IDLE IMMEDIATE E1h or 95h Non-data STANDBY E2h or 96h Non-data STANDBY E2h or 96h Non-data STANDBY IMMEDIATE E0h or 94h Non-data SECURITY SET PASSWORD F1h PIO data-out SECURITY ERASE PREPARE F3h Non-data SECURITY FRESZE LOCK F5h Non-data SECURITY FRESZE LOCK F5h Non-data SECURITY DISABLE PASSWORD F6h PIO data-out SECURITY DISABLE PASSWORD F6h PIO data-out SMART Feature Set SMART Enable/Disable Autosave SMART Execute Off-Line Immediate SMART Read LOG SMART Read Data SMART Read THRESHOLD	READ VERIFY SECTOR(S)	40h or 41h	Non-data
WRITE DMA WRITE MULTIPLE CSh PIO data-out WRITE SECTOR(S) 30h PIO data-out NOP 00h Non-data READ BUFFER E8h PIO data-out WRITE BUFFER E8h PIO data-out Power Management Feature Set CHECK POWER MODE E5h or 98h IDLE E3h or 97h Non-data IDLE E3h or 97h Non-data IDLE E1h or 95h Non-data STANDBY E2h or 96h Non-data STANDBY E2h or 96h Non-data SECURITY SET PASSWORD F1h PIO data-out SECURITY FRASE UNIT SECURITY FREEZE LOCK F5h SECURITY FREEZE LOCK F5h SMART Feature Set SMART Enable/Disable Autosave SMART Read Data SMART Read THRESHOLD Onh Non-data SPIO data-out SECURITY SED PLOKE SECURITY SED PLOKE SED NON-data SMART Read Data SMART Read Data SMART Read THRESHOLD SMART Read THRESHOLD	SET FEATURES	EFh	Non-data
WRITE MULTIPLE C5h PIO data-out WRITE SECTOR(S) 30h PIO data-out NOP 00h Non-data READ BUFFER E4h PIO data-In WRITE BUFFER E8h PIO data-out Power Management Feature Set CHECK POWER MODE E5h or 98h IDLE E3h or 97h Non-data IDLE IMMEDIATE E1h or 95h Non-data SELEP E6h or 99h Non-data STANDBY E2h or 96h Non-data STANDBY IMMEDIATE E0h or 94h Non-data SECURITY SET PASSWORD F1h PIO data-out SECURITY ERASE PREPARE SECURITY FRASE UNIT SECURITY FRESE UNIT F4h PIO data-out SECURITY PRESE UNIT F4h PIO data-out SECURITY DISABLE PASSWORD F6h PIO data-out SMART Feature Set SMART Enable/Disable Autosave B0h Non-data SMART Execute Off-Line Immediate B0h PIO data-In SMART Read Data B0h PIO data-In SMART Read Data B0h PIO data-In	SET MULTIPLE MODE	C6h	Non-data
WRITE SECTOR(S) NOP O0h Non-data READ BUFFER E4h PIO data-In WRITE BUFFER E8h PIO data-out Power Management Feature Set CHECK POWER MODE IDLE E5h or 98h Non-data IDLE IMMEDIATE E1h or 95h Non-data SLEEP E6h or 99h Non-data STANDBY E2h or 96h Non-data STANDBY IMMEDIATE E0h or 94h Non-data SCURITY SET PASSWORD F1h PIO data-out SECURITY ERASE PREPARE F3h Non-data SECURITY FREEZE LOCK F5h Non-data SECURITY FREEZE LOCK F5h SMART Enable/Disable Autosave B0h Non-data SMART Read Data SMART Read Data SMART Read Data SMART Read THRESHOLD Non-data SMART Read THRESHOLD	WRITE DMA	Cah	DMA
NOP READ BUFFER READ BUFFER READ BUFFER RESH PIO data-In WRITE BUFFER RESH PIO data-out Power Management Feature Set CHECK POWER MODE ESh or 98h Non-data IDLE E3h or 97h Non-data IDLE IMMEDIATE E1h or 95h Non-data STANDBY STANDBY E2h or 96h Non-data STANDBY IMMEDIATE E0h or 94h Non-data SECURITY SET PASSWORD F1h PIO data-out SECURITY UNLOCK F2h PIO data-out SECURITY ERASE PREPARE F3h Non-data SECURITY FREEZE LOCK F5h Non-data SECURITY DISABLE PASSWORD F6h PIO data-out SECURITY DISABLE PASSWORD F6h PIO data-out SMART Feature Set SMART Enable/Disable Autosave SMART Enable Operations BOh Non-data SMART Read Dota SMART Read Data SMART Read Data SMART Read Data SMART Read THRESHOLD BOh PIO data-In SMART Read THRESHOLD	WRITE MULTIPLE	C5h	PIO data-out
READ BUFFER	WRITE SECTOR(S)	30h	PIO data-out
WRITE BUFFER E8h PIO data-out Power Management Feature Set CHECK POWER MODE E5h or 98h Non-data IDLE E3h or 97h Non-data IDLE IMMEDIATE E1h or 95h Non-data STEEP E6h or 99h Non-data STANDBY E2h or 96h Non-data STANDBY IMMEDIATE E0h or 94h Non-data SECURITY SET PASSWORD F1h PIO data-out SECURITY UNLOCK F2h PIO data-out SECURITY ERASE PREPARE F3h Non-data SECURITY FREEZE LOCK F5h Non-data SECURITY FREEZE LOCK F5h PIO data-out SECURITY FREEZE LOCK F5h Non-data SECURITY DISABLE PASSWORD F6h PIO data-out SECURITY DISABLE PASSWORD F6h PIO data-out SECURITY DISABLE PASSWORD F6h PIO data-out SMART Feature Set SMART Disable Operations B0h Non-data SMART Enable/Disable Autosave B0h Non-data SMART Enable Operations B0h Non-data SMART Execute Off-Line Immediate B0h Non-data SMART Read LOG B0h PIO data-In SMART Read Data SMART Read THRESHOLD B0h PIO data-In	NOP	00h	Non-data
Power Management Feature Set CHECK POWER MODE E5h or 98h Non-data IDLE E3h or 97h Non-data IDLE IMMEDIATE E1h or 95h Non-data SLEEP E6h or 99h Non-data STANDBY E2h or 96h Non-data STANDBY IMMEDIATE E0h or 94h Non-data SECURITY SET PASSWORD F1h PIO data-out SECURITY UNLOCK F2h PIO data-out SECURITY ERASE PREPARE F3h Non-data SECURITY FREEZE LOCK F5h Non-data SECURITY DISABLE PASSWORD F6h PIO data-out SMART Feature Set SMART Enable/Disable Autosave SMART Execute Off-Line Immediate SMART Read Data SMART Read Data SMART Read THRESHOLD B0h PIO data-In SMART Read THRESHOLD	READ BUFFER	E4h	PIO data-In
CHECK POWER MODE IDLE IDLE IDLE IDLE IMMEDIATE IDLE IMMEDIATE E1h or 95h Non-data SLEEP E6h or 99h Non-data STANDBY STANDBY SEQURITY SET PASSWORD SECURITY UNLOCK SECURITY ERASE PREPARE SECURITY ERASE UNIT SECURITY FREEZE LOCK SECURITY DISABLE PASSWORD F6h PIO data-out SECURITY ERASE UNIT SECURITY ERASE UNIT F4h PIO data-out SECURITY DISABLE PASSWORD F6h PIO data-out SMART Feature Set SMART Disable Operations B0h Non-data SMART Enable/Disable Autosave B0h Non-data SMART Enable Operations B0h Non-data SMART Execute Off-Line Immediate B0h Non-data SMART Read LOG SMART Read LOG SMART Read Data SMART Read THRESHOLD B0h PIO data-In SMART Read THRESHOLD	WRITE BUFFER	E8h	PIO data-out
IDLE IMMEDIATE E1h or 95h Non-data SLEEP E6h or 99h Non-data STANDBY E2h or 96h Non-data STANDBY IMMEDIATE E0h or 94h Non-data STANDBY IMMEDIATE E0h or 94h Non-data SECURITY SET PASSWORD F1h PIO data-out SECURITY UNLOCK F2h PIO data-out SECURITY ERASE PREPARE F3h Non-data SECURITY ERASE UNIT F4h PIO data-out SECURITY FREEZE LOCK F5h Non-data SECURITY FREEZE LOCK F5h Non-data SECURITY DISABLE PASSWORD F6h PIO data-out SMART Feature Set SMART Disable Operations B0h Non-data SMART Enable/Disable Autosave B0h Non-data SMART Enable Operations B0h Non-data SMART Execute Off-Line Immediate B0h Non-data SMART Read LOG B0h PIO data-In SMART Read Data SMART Read Data SMART Read THRESHOLD B0h PIO data-In	Power Management Feature Set		
IDLE IMMEDIATE SLEEP E6h or 99h Non-data STANDBY E2h or 96h Non-data STANDBY IMMEDIATE E0h or 94h Non-data SECURITY SET PASSWORD SECURITY UNLOCK SECURITY ERASE PREPARE SECURITY ERASE UNIT SECURITY FREEZE LOCK SECURITY FREEZE LOCK SECURITY FREEZE LOCK SECURITY BASSWORD F6h PIO data-out SECURITY DISABLE PASSWORD F6h PIO data-out SMART Feature Set SMART Disable Operations SMART Enable Operations SMART Enable Operations SMART Execute Off-Line Immediate SMART Read LOG SMART Read Data SMART Read THRESHOLD BOh PIO data-In SMART Read THRESHOLD	CHECK POWER MODE	E5h or 98h	Non-data
SLEEP E6h or 99h Non-data STANDBY E2h or 96h Non-data STANDBY IMMEDIATE E0h or 94h Non-data Security Mode Feature Set SECURITY SET PASSWORD F1h PIO data-out SECURITY UNLOCK F2h PIO data-out SECURITY ERASE PREPARE F3h Non-data SECURITY ERASE UNIT F4h PIO data-out SECURITY FREEZE LOCK F5h Non-data SECURITY DISABLE PASSWORD F6h PIO data-out SMART Feature Set SMART Disable Operations B0h Non-data SMART Enable/Disable Autosave B0h Non-data SMART Enable Operations B0h Non-data SMART Execute Off-Line Immediate B0h Non-data SMART Read LOG B0h PIO data-In SMART Read Data SMART Read THRESHOLD B0h PIO data-In	IDLE	E3h or 97h	Non-data
STANDBY IMMEDIATE E0h or 94h Non-data Security Mode Feature Set SECURITY SET PASSWORD F1h PIO data-out SECURITY UNLOCK F2h PIO data-out SECURITY ERASE PREPARE F3h Non-data SECURITY ERASE UNIT F4h PIO data-out SECURITY FREEZE LOCK F5h Non-data SECURITY DISABLE PASSWORD F6h PIO data-out SMART Feature Set SMART Disable Operations B0h Non-data SMART Enable/Disable Autosave B0h Non-data SMART Execute Off-Line Immediate B0h Non-data SMART Read LOG B0h PIO data-In SMART Read THRESHOLD B0h PIO data-In SMART Read THRESHOLD B0h PIO data-In	IDLE IMMEDIATE	E1h or 95h	Non-data
STANDBY IMMEDIATE E0h or 94h Non-data Security Mode Feature Set SECURITY SET PASSWORD F1h PIO data-out SECURITY UNLOCK F2h PIO data-out SECURITY ERASE PREPARE F3h Non-data SECURITY ERASE UNIT F4h PIO data-out SECURITY FREEZE LOCK F5h Non-data SECURITY DISABLE PASSWORD F6h PIO data-out SMART Feature Set SMART Disable Operations B0h Non-data SMART Enable/Disable Autosave B0h Non-data SMART Enable Operations B0h Non-data SMART Execute Off-Line Immediate B0h Non-data SMART Read LOG B0h PIO data-In SMART Read THRESHOLD B0h PIO data-In	SLEEP	E6h or 99h	Non-data
Security Mode Feature SetSECURITY SET PASSWORDF1hPIO data-outSECURITY UNLOCKF2hPIO data-outSECURITY ERASE PREPAREF3hNon-dataSECURITY ERASE UNITF4hPIO data-outSECURITY FREEZE LOCKF5hNon-dataSECURITY DISABLE PASSWORDF6hPIO data-outSMART Feature SetSMART Disable OperationsB0hNon-dataSMART Enable/Disable AutosaveB0hNon-dataSMART Enable OperationsB0hNon-dataSMART Execute Off-Line ImmediateB0hNon-dataSMART Read LOGB0hPIO data-InSMART Read DataB0hPIO data-InSMART Read THRESHOLDB0hPIO data-In	STANDBY	E2h or 96h	Non-data
SECURITY SET PASSWORD SECURITY UNLOCK SECURITY ERASE PREPARE SECURITY ERASE PREPARE SECURITY ERASE UNIT SECURITY FREEZE LOCK SECURITY FREEZE LOCK SECURITY DISABLE PASSWORD SECURITY DISABLE PASSWORD SMART Feature Set SMART Disable Operations SMART Enable/Disable Autosave SMART Enable Operations BOh Non-data SMART Enable Operations SMART Execute Off-Line Immediate SMART Read LOG SMART Read LOG SMART Read Data SMART Read THRESHOLD BOh PIO data-In SMART Read THRESHOLD	STANDBY IMMEDIATE	E0h or 94h	Non-data
SECURITY UNLOCK SECURITY ERASE PREPARE F3h Non-data SECURITY ERASE UNIT SECURITY FREEZE LOCK SECURITY DISABLE PASSWORD SECURITY DISABLE PASSWORD F6h PIO data-out SMART Feature Set SMART Disable Operations SMART Enable/Disable Autosave SMART Enable Operations BOh Non-data SMART Enable Operations BOh Non-data SMART Execute Off-Line Immediate SMART Read LOG SMART Read Data SMART Read THRESHOLD BOh PIO data-In SMART Read THRESHOLD	Security Mode Feature Set		
SECURITY ERASE PREPARE SECURITY ERASE UNIT F4h PIO data-out SECURITY FREEZE LOCK F5h Non-data SECURITY DISABLE PASSWORD F6h PIO data-out SMART Feature Set SMART Disable Operations SMART Enable/Disable Autosave SMART Enable Operations B0h Non-data SMART Enable Operations B0h Non-data SMART Execute Off-Line Immediate SMART Read LOG SMART Read Data SMART Read THRESHOLD B0h PIO data-In SMART Read THRESHOLD	SECURITY SET PASSWORD	F1h	PIO data-out
SECURITY ERASE UNIT SECURITY FREEZE LOCK F5h Non-data SECURITY DISABLE PASSWORD F6h PIO data-out SMART Feature Set SMART Disable Operations SMART Enable/Disable Autosave SMART Enable Operations B0h Non-data SMART Enable Operations B0h Non-data SMART Execute Off-Line Immediate B0h Non-data SMART Read LOG B0h PIO data-In SMART Read THRESHOLD B0h PIO data-In	SECURITY UNLOCK	F2h	PIO data-out
SECURITY FREEZE LOCK SECURITY DISABLE PASSWORD F6h PIO data-out SMART Feature Set SMART Disable Operations SMART Enable/Disable Autosave SMART Enable Operations B0h Non-data SMART Enable Operations B0h Non-data SMART Execute Off-Line Immediate B0h Non-data SMART Read LOG B0h PIO data-In SMART Read THRESHOLD B0h PIO data-In	SECURITY ERASE PREPARE	F3h	Non-data
SECURITY DISABLE PASSWORD SMART Feature Set SMART Disable Operations SMART Enable/Disable Autosave SMART Enable Operations SMART Enable Operations SMART Enable Operations SMART Execute Off-Line Immediate SMART Read LOG SMART Read Data SMART Read Data SMART Read THRESHOLD BOh PIO data-In SMART Read THRESHOLD	SECURITY ERASE UNIT	F4h	PIO data-out
SMART Feature SetSMART Disable OperationsB0hNon-dataSMART Enable/Disable AutosaveB0hNon-dataSMART Enable OperationsB0hNon-dataSMART Execute Off-Line ImmediateB0hNon-dataSMART Read LOGB0hPIO data-InSMART Read DataB0hPIO data-InSMART Read THRESHOLDB0hPIO data-In	SECURITY FREEZE LOCK	F5h	Non-data
SMART Disable OperationsB0hNon-dataSMART Enable/Disable AutosaveB0hNon-dataSMART Enable OperationsB0hNon-dataSMART Execute Off-Line ImmediateB0hNon-dataSMART Read LOGB0hPIO data-InSMART Read DataB0hPIO data-InSMART Read THRESHOLDB0hPIO data-In	SECURITY DISABLE PASSWORD	F6h	PIO data-out
SMART Enable/Disable AutosaveB0hNon-dataSMART Enable OperationsB0hNon-dataSMART Execute Off-Line ImmediateB0hNon-dataSMART Read LOGB0hPIO data-InSMART Read DataB0hPIO data-InSMART Read THRESHOLDB0hPIO data-In	SMART Feature Set	<u> </u>	
SMART Enable OperationsB0hNon-dataSMART Execute Off-Line ImmediateB0hNon-dataSMART Read LOGB0hPIO data-InSMART Read DataB0hPIO data-InSMART Read THRESHOLDB0hPIO data-In	SMART Disable Operations	B0h	Non-data
SMART Enable OperationsB0hNon-dataSMART Execute Off-Line ImmediateB0hNon-dataSMART Read LOGB0hPIO data-InSMART Read DataB0hPIO data-InSMART Read THRESHOLDB0hPIO data-In	SMART Enable/Disable Autosave	B0h	Non-data
SMART Read LOGB0hPIO data-InSMART Read DataB0hPIO data-InSMART Read THRESHOLDB0hPIO data-In		B0h	
SMART Read DataB0hPIO data-InSMART Read THRESHOLDB0hPIO data-In	SMART Execute Off-Line Immediate	B0h	Non-data
SMART Read THRESHOLD B0h PIO data-In	SMART Read LOG	B0h	PIO data-In
SMART Read THRESHOLD B0h PIO data-In	SMART Read Data	B0h	PIO data-In
SMART Return Status B0h Non-data	SMART Read THRESHOLD	B0h	PIO data-In
	SMART Return Status	B0h	Non-data



SMART SAVE ATTRIBUTE VALUES	B0h	Non-data
SMART WRITE LOG	B0h	PIO data-out
Host Protected Area Feature Set		
Read Native Max Address	F8h	Non-data
Set Max Address	F9h	Non-data
Set Max Set Password	F9h	PIO data-out
Set Max Lock	F9h	Non-data
Set Max Freeze Lock	F9h	Non-data
Set Max Unlock	F9h	PIO data-out
48-bit Address Feature Set		
Flush Cache Ext	Eah	Non-data
Read Sector(s) Ext	24h	PIO data-in
Read DMA Ext	25h	DMA
Read Multiple Ext	29h	PIO data-in
Read Native Max Address Ext	27h	Non-data
Read Verify Sector(s) Ext	42h	Non-data
Set Max Address Ext	37h	Non-data
Write DMA Ext	35h	DMA
Write Multiple Ext	39h	PIO data-out
Write Sector(s) Ext	34h	PIO data-out
NCQ Feature Set		
Read FPDMA Queued	60h	DMA Queued
Write FPDMA Queued	61h	DMA Queued
Other		
Data Set Management	06h	DMA
SEEK	70h	Non-data



SMART Data Structure

ВҮТЕ	F/V	Description			
0-1	Х	Revision code			
2-361	Х	Vendor specific			
362	V	Off-line data collection status			
363	Х	Self-test execution status byte			
364-365	V	Total time in seconds to complete off-line data collection activity			
366	Х	Vendor specific			
367	F	Off-line data collection capability			
368-369	F	SMART capability			
370	F	Error logging capability 7-1 Reserved 0 1=Device error logging supported			
371	Х	Vendor specific			
372	F	Short self-test routine recommended polling time (in minutes)			
373	F	Extended self-test routine recommended polling time (in minutes)			
374	F	Conveyance self-test routine recommended polling time (in minutes)			
375-385	R	Reserved			
386-395	F	Firmware Version/Date Code			
396-397	F	Reserved			
398-399	V	Reserved			
400-406	V	TS6500			
407-415	Х	Vendor specific			
416	F	Reserved			
417	F	Program/write the strong page only			
418-419	V	Number of spare block			
420-423	V	Average Erase Count			
424-510	Х	Vendor specific			
511	V	Data structure checksum			

F=the content of the byte is fixed and does not change.

V=the content of the byte is variable and may change depending on the state of the device or the commands executed by the device.

X=the content of the byte is vendor specific and may be fixed or variable.

R=the content of the byte is reserved and shall be zero.

* 4 Byte value : [MSB] [2] [1] [LSB]



SMART Attributes

The table below shows the vendor specific data in byte 2 to 361 of the 512-byte SMART data

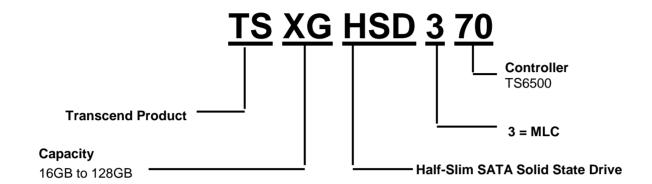
Attribute ID (hex)			Raw Attrib	Attribute Name			
01	MSB	00	00	00	00	00	Read Error Rate
05	LSB	MSB	00	00	00	00	Reallocated sectors count
09	LSB	-	-	MSB	00	00	Reserved
0C	LSB	MSB	00	00	00	00	Power Cycle Count
A0	LSB	-	-	MSB	00	00	Uncorrectable sectors count when read/write
A1	LSB	MSB	00	00	00	00	Number of valid spare blocks
А3	LSB	MSB	00	00	00	00	Number of initial invalid blocks
A4	LSB	-	ı	MSB	00	00	Total erase count
A5	LSB	-	-	MSB	00	00	Maximum erase count
A6	LSB	-	-	MSB	00	00	Minimum erase count
A7	LSB	-	ı	MSB	00	00	Average erase count
C0	LSB	MSB	00	00	00	00	Power-off retract Count
C2	MSB	00	00	00	00	00	Controlled temperature
C3	LSB	-	-	MSB	00	00	Hardware ECC recovered
C4	LSB	-	-	MSB	00	00	Reallocation event count
C7	LSB	MSB	00	00	00	00	UltraDMA CRC Error Count
F1	LSB	-	-	MSB	00	00	Total LBA written (each write unit = 32MB)
F2	LSB	-	-	MSB	00	00	Total LBA read (each read unit = 32MB)

Note:

Example1: ID 0x01, only one byte is valid. Example2: ID 0xA1, 4 bytes valid.



Ordering Information



The technical information above is based on industry standard data and has been tested to be reliable. However, Transcend makes no warranty, either expressed or implied, as to its accuracy and assumes no liability in connection with the use of this product. Transcend reserves the right to make changes to the specifications at any time without prior notice.



TAIWAN

No.70, XingZhong Rd., NeiHu Dist., Taipei, Taiwan, R.O.C

TEL +886-2-2792-8000

Fax +886-2-2793-2222

E-mail: sales-tw@transcend-info.com

http://tw.transcend-info.com

USA

Los Angeles:

 $\hbox{E-mail:} sales-us@transcend-info.com$

Maryland:

E-mail:sales-us@transcend-info.com

Florida:

E-mail:sales-us@transcend-info.com

Silicon Valley:

E-mail:sales-us@transcend-info.com http://www.transcend-info.com

CHINA

Shanghai:

E-mail: sales-cn@transcendchina.com

Beijing:

E-mail: sales-cn@transcendchina.com

Shenzhen:

E-mail:sales-cn@transcendchina.com http://cn.transcend-info.com

GERMANY

E-mail:vertrieb-de@transcend-info.com

http://de.transcend-info.com

HONG KONG

E-mail: sales-hk@transcend-info.com

http://hk.transcend-info.com

JAPAN

E-mail: sales-jp@transcend-info.com

http://jp.transcend-info.com

THE NETHERLANDS

E-mail: sales-nl@transcend-info.com

http://nl.transcend-info.com

United Kingdom

E-mail: sales-uk@transcend-info.com http://uk.transcend-info.com

KOREA

E-mail: sales-kr@transcend-info.com http://kr.transcend-info.com



Revision History				
Version	Date	Modification Content		
V1.0	2014/06/04	Initial Release		
V1.1	2014/08/04	Improved performance		